# **Boyd Group Income Fund**

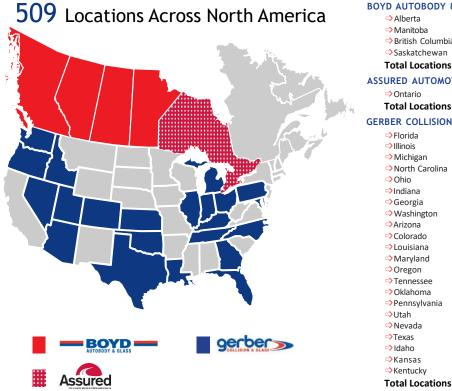
Q4 2017 Fact Sheet

# Income Fund

### PROFILE

Boyd Group Income Fund is an unincorporated, open-ended mutual fund trust created for the purposes of acquiring and holding certain investments, including a majority interest in The Boyd Group Inc. and its subsidiaries. The Boyd Group Inc., directly and through subsidiaries, is one of the largest operators of non-franchised collision repair centers in North America in terms of number of locations and sales. The Company operates locations in five Canadian provinces under the trade names Boyd Autobody & Glass and Assured Automotive, as well as in 22 U.S. states under the trade name Gerber Collision & Glass. The Company uses newly acquired brand names during a transition period until acquired locations have been rebranded. The Company is also a major retail auto glass operator in the U.S. with locations across 31 U.S. states under the trade names Gerber Collision & Glass, Glass America, Auto Glass Service, Auto Glass Authority and Autoglassonly.com. The Company also operates a third party administrator, Gerber National Claims Services ("GNCS") that offers glass, emergency roadside and first notice of loss services. GNCS has approximately 5,500 affiliated glass provider locations and 4,600 affiliated emergency roadside services providers throughout the U.S.

# **COLLISION LOCATIONS**



#### **BOYD AUTOBODY & GLASS (CANADA)** Alberta 16 Manitoba 14 British Columbia 13 Saskatchewan 2 **Total Locations** 45 ASSURED AUTOMOTIVE (CANADA) Ontario 75 **Total Locations** 75 GERBER COLLISION & GLASS (U.S.) Florida 61 ⇒Illinois 53 Michigan 47 North Carolina 30 🔿 Ohio 26 ⇒Indiana 24 ⇒Georgia 23 ⇒ Washington 23 Arizona 20 Colorado 19 Louisiana 10 10 Maryland ⇒Oregon 9 9 Tennessee Oklahoma 5 Pennsvlvania 5 Utah 5

4

3

1

1

1

389

# MARKET FACTS

TSX Symbol: BYD.UN Close Price (March 21, 2018): \$106.48 52-week Range: \$81.76-\$111.99 Units and Shares Outstanding: 19.9M Market Capitalization: \$2,119M Annualized Distribution: (per unit) \$0.528 Current Yield: 0.5%

Payout Ratio (ttm): 10.2%

#### MANAGEMENT

**Brock Bulbuck** CEO

Pat Pathipati Executive Vice President & CFO Tim O'Day President & COO

#### TRUSTEES

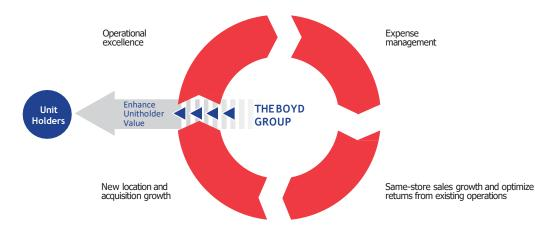
Allan Davis (Chairman) **Dave Brown Brock Bulbuck** Gene Dunn **Rob Gross** Violet A.M. Konkle Tim O'Day Sally Savoia

#### **CONTACT INFORMATION**

**Corporate Headquarters** The Boyd Group Inc. 3570 Portage Avenue Winnipeg, Manitoba **R3K 0Z8** Tel: 204.895.1244

Fax: 204.895.1283 info@bovdgroup.com www.boydgroup.com

### **BUSINESS STRATEGY**



Nevada

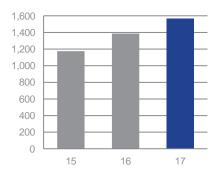
Texas

⇒Idaho

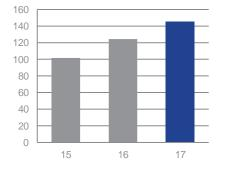


## FINANCIAL SUMMARY

#### SALES (millions)



#### **ADJUSTED EBITDA\* (millions)**



Three months ended

Twelve months ended

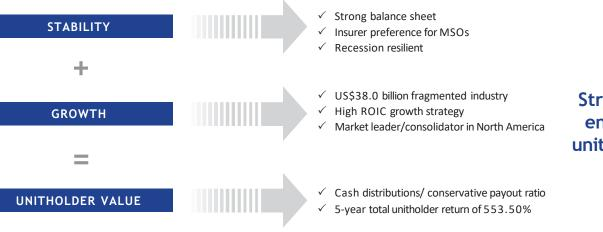
(in C\$ millions, except per unit and % amounts)	December 31, 2017	December 31, 2016	December 31, 2017	December 31, 2016
Sales	\$414.6	\$360.4	\$1,569.4	\$1,387.1
Gross Profit	\$188.1	\$165.1	\$718.4	\$635.0
Adjusted EBITDA*	\$41.8	\$32.6	\$145.6	\$124.3
Adjusted EBITDA Margin*	10.1%	9.1%	9.3%	9.0%
Adjusted Net Earnings*	\$17.4	\$13.1	\$58.8	\$52.6
Adjusted Net Earnings* per unit	\$0.907	\$0.726	\$3.182	\$2.920
Adjusted Distributable Cash*	\$40.9	\$34.5	\$94.5	\$76.3
Adjusted Distributable Cash* per average unit and Class A common share	\$2.104	\$1.887	\$5.046	\$4.179
Payout Ratio	6.1%	6.7%	10.2%	12.0%
Payout Ratio (TTM <sup>1</sup> )	10.2%	12.0%	10.2%	12.0%

\* Adjusted EBITDA, Adjusted Net Earnings and Adjusted Distributable Cash are not calculations defined under IFRS.

See the Fund's 2017 Fourth Quarter MD&A for more information.

<sup>1</sup> Trailing twelve months

# SUMMARY



#### **INVESTOR RELATIONS**

Brock Bulbuck CEO Boyd Group Income Fund 204·895·1244 brock.bulbuck@boydgroup.com

Pat Pathipati Executive Vice President & CFO Boyd Group Income Fund 204·895·1244 pat.pathipati@boydgroup.com

Craig MacPhail Investor Relations NATIONAL Equicom 416·586·1938 <u>cmacphail@national.ca</u>

#### ANALYST COVERAGE

Chris Murray AltaCorp Capital Jonathan Lamers BMO Capital Markets

Mark Petrie CIBC World Markets

Maggie MacDougall Cormark Securities

Ben Jekic GMP Securities

Bret Jordan Jefferies

Elizabeth Johnston Laurentian Bank Securities

Michael Glen Macquarie Securities

**Leon Aghazarian** National Bank Financial

Steve Hansen Raymond James

Steve Arthur RBC Dominion Securities

Scotia Capital

Daryl Young TD Securities

> Strong focus on enhancing our unitholders' value